



NUMBER OF PARTNER:	P3 Cesmar7, P4 An.t.a.res srl Unipersonale
TYPE OF WORK:	Mural painting
COUNTRY:	Italy
CITY:	Milan
ADDRESS:	Via Ettore Majorana/Via Graziano Imperatore
OWNER / CUSTODIAN:	Municipality of Milan
ARTIST:	VolksWriterz
TITLE OF THE WORK:	Niguarda Antifascista
YEAR OF EXECUTION:	2014
MATERIALS:	housepaint and spray

	Name of the sample	materials original		s / dyes	Organic binders		Type of support*		Other**		
				Identification methods	Results	Identification methods	Results	Identification methods	Results	Identificati on methods	Results
1	1	Х		μ- Raman on the cross- section sample	Calcite and Rutile are ubiquitous, pigments not yet fully identified			-		Stereomicro scopy	
2	2		X?								
3	3		X			FTIR-ATR	Poly vinyl acetate,				





	III Fublic Spaces								CESMARI	
							Calcite			
			X			Py-GC/MS	PVAc-			
			A			I y-uc/M3				
							VeoVA			
							Styrene			
							Acrylic			
							Actylic			
							resin			
							Organic			
							pigments			
4	4		X							
5	5		X							
6	6	Χ		μ- Raman	Naphtol AS (PR22) or	FTIR-ATR	Alkyd			
				Spectroscopy	(DR22) or		resin			
				эресиозсору	(11,42) 01		163111			
				on the cross-	family (es.					
					5 (
1					PR8, PR18)					
				section sample	PR8, PR18)					
					PR8, PR18)					
					PR8, PR18)					
					PR8, PR18)	Dec CC /MC	Allered			
					PR8, PR18)	Py-GC/MS	Alkyd			
					PR8, PR18)	Py-GC/MS	Alkyd resin			
					PR8, PR18)	Py-GC/MS				
					PR8, PR18)	Py-GC/MS	resin			
					PR8, PR18)	Py-GC/MS	resin (organic			
					PR8, PR18)	Py-GC/MS	resin (organic pigments			
					PR8, PR18)	Py-GC/MS	resin (organic			
					PR8, PR18)	Py-GC/MS	resin (organic pigments and			
					PR8, PR18)	Py-GC/MS	resin (organic pigments			

^{*} mortars, stone, metal ect.

** Additional research or analyzes, for example: aging tests, colorimetry, pH...









Sample 1 was collected from a black area painted by brush (fig.1-2) completely detached (scaling).

The study of the sample has shown the following structure and composition:

- *a)* Concrete based plaster support, thickness > 1 cm, at low quality (full of glass and rust fragments) containing crystalline silica mineral Quartz;
- b) Yellow ground layer at irregular thickness, 300 μm max thick, containing Calcite, Rutile and probably PY74 acetoacetic arylide;
- **c)** White paint layer (prime coating) with the same composition of layer *b*, irregular feature, average thickness of 50 μm;
- **d)** Black paint layer at regular feature, average thickness of 70 μm, the black pigment has not yet been identified.

Sample 2 was collected from a white area painted by brush (fig.1) completely detached (scaling).

The study of the sample has shown the following structure (**fig.3**):

- *a)* Concrete based plaster support, thickness > 1 cm, at low quality (full of glass, rust fragments, insect nest);
- **b)** White paint layer, irregular thickness, 230 μm thick;
- *c*) (Thin red paint layer, discontinuous, only sometimes);
- **d)** White continuous paint layer, average thickness of 180 μm;
- e) White paint layer, average thickness of 140 μ m, it seems a not original paint color.

Sample 3 was collected from a deteriorated red area painted by brush (fig.1); it is not original.

The sample has shown the presence of a poly vinyl acetate resin, Calcite and the following structure (**fig.4**):

- a) Red and glossy chip, about 100 μm thick;
- **b)** Thin whitish patina, irregular feature

This sample has been addressed to Py-GC-MS.

Sample 4 was collected from a biodeteriorated red area painted by brush (fig.1); it is not original.

The sample is similar to sample 3 with dark bio patina (fig.5).

Sample 5 was collected from a white area painted by brush (fig.1) completely detached (scaling).

The study of the sample has shown the following structure (**fig.6-7**):

- *a)* Concrete based plaster support, thickness > 1 cm, at low quality;
- **b)** Yellow ground layer at irregular thickness, 315 µm max thick;
- *c)* White paint layer (prime coating);
- d) Thin white paint layer, irregular thickness, 30-45 µm thick;
- *e*) Thin white paint layer, irregular thickness, 30-45 μm thick, realized after the *d*) layer.

Additional layers have been observed in a portion of the sample without the c) primer, likely due to a vandalism:

- **b1)** Red ground layer, irregular feature, 120-187 μm thick;
- **b2)** Thick black paint layer (130-150 μm up to 193 μm), irregular feature, due a graffito (swastika).





Sample 6 was collected from a red area painted by brush (fig.1) detached and a bit faded.

The study of the sample has shown the following structure (**fig 8-10**):

- *a*) Concrete based plaster support;
- b) Very thin (4-7 µm) magenta paint layer, irregular, it is probably the original outline of the letter before painting;
- c) Yellow ground layer, continuous, irregular thickness, from 150 to 400 μm thick;
- **d)** White paint layer (prime coating), up to 300 μm thick;
- e) Red paint layer, about 70 μm thick, continuous, containing alkyd resin with Calcite, likely silicates and pigment as Naphtol AS (PR22) or family (es. PR8, PR18). Whitish patina has been observed on the top the micro-sample. This paint layer has been addressed to Py-GC-MS.

Sample	Color	Yellow ground layer	Red Primer	White Primer	Binder
1	Black	YES	NO	YES	
2	White (not original)	NO	NO	YES	
3	Red (not original, alterated)	-		-	Poly vinyl acetate
4	Red (not original, alterated)			-	
5	White (not original)	YES	YES	YES	-
6	Red (alterated)	YES	NO	YES	Alkydic








" Niguarda Antifascista" – sample 1



Niguarda Antifascista" – sample 3



" Niguarda Antifascista" – sample 2



Niguarda Antifascista" – sample 4







" Niguarda Antifascista" – sample 5



" Niguarda Antifascista" – sample 6









Fig. 1 " Niguarda Antifascista " – sampling location










Fig. 2 "Niguarda Antifascista" – sample 1 – cross section – reflected Visible light – magnification 35 x (left) 150 x (right)







Fig. 3 "Niguarda Antifascista" – sample 2 – reflected Visible light – magnification 45 x








Fig. 4 " Niguarda Antifascista " – sample 3 - reflected Visible light – recto (left) e verso (right)- magnification 45 x






Fig. 5 "Niguarda Antifascista" – sample 4 - reflected Visible light – recto (left) e verso (right) - magnification 45 x








Fig. 6 " Niguarda Antifascista " – sample 5 - reflected Visible light - magnification 45 x








Fig. 7 " Niguarda Antifascista " – sample 5 - reflected Visible light - magnification 45 x





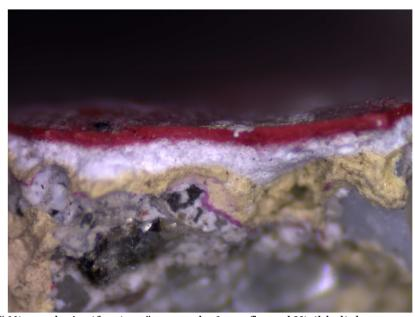


Fig. 8 " Niguarda Antifascista " – sample 6 - reflected Visible light - magnification 45 x

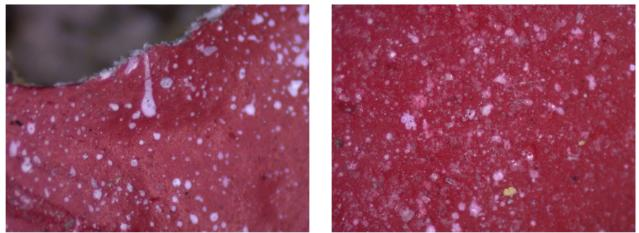


Fig. 9 "Niguarda Antifascista" – sample 6 - reflected Visible light - magnification 45 x








Fig. 10 " Niguarda Antifascista " – sample 6 - reflected Visible light - magnification 30 x





This document was produced within the project *Conservation of Art in Public Spaces (CAPuS*).

Authors:

Michela Berzioli -AN.T.A.RES srl (ITALY)

Roberto Bestetti, Grazia Cavanna, Davide Riggiardi, Ilaria Saccani, Alessandra Tibiletti - CESMAR7 (ITALY)

Dominique Scalarone- UNITO (ITALY)



Education, Audiovisual and
Culture Executive Agency
Erasmus+: Higher Education-Knowledge
Alliances, Bologna Support, Jean Monnet

CAPuS project has received funding from the European Commission, Programme Erasmus+ Knowledge Alliances 2017, Project N° 588082-EPP-A-2017-1-IT-EPPKA2-KA

The European Commission's support for the production of this publication does not constitute an endorsement of the contents, which reflect the views only of the authors, and the Commission cannot be held responsible for any use which may be made of the information contained therein.